BLF974P

HF / VHF power LDMOS transistor

Rev. 2 — 13 June 2022

1. Product profile

1.1 General description

A 500 W LDMOS power transistor for broadcast applications and industrial applications in the HF to 700 MHz band.

Table 1.Application information

Test signal	f	V _{DS}	PL	G _p	η _D
	(MHz)	(V)	(W)	(dB)	(%)
CW pulsed [1]	225	50	500	25.7	76
CW	225	50	500	25.3	77

[1] $t_p = 100 \ \mu s; \ \delta = 10 \ \%.$

1.2 Features and benefits

- Easy power control
- Integrated ESD protection
- Excellent ruggedness
- High efficiency
- Excellent thermal stability
- Designed for broadband operation (10 MHz to 700 MHz)
- For RoHS compliance see the product details on the Ampleon website

1.3 Applications

- Industrial, scientific and medical applications
- Broadcast transmitter applications

2. Pinning information

Pin	Description	Simplified outline	Graphic symbol
1	drain1		
2	drain2		
3	gate1		
4	gate2	3 4	
5	source	[1]	
			2
			sym117

[1] Connected to flange.

3. Ordering information

Table 3.Ordering information

Type number	Package		
	Name	Description	Version
BLF974P	-	flanged balanced ceramic package; 2 mounting holes; 4 leads	SOT539A

4. Limiting values

Table 4. Limiting values

In accordance with the Absolute Maximum Rating System (IEC 60134).

Symbol	Parameter	Conditions	Min	Max	Unit
V _{DS}	drain-source voltage		-	108	V
V _{GS}	gate-source voltage		-6	+11	V
T _{stg}	storage temperature		-65	+150	°C
Tj	junction temperature	[1]	-	225	°C

[1] Continuous use at maximum temperature will affect the reliability, for details refer to the online MTF calculator.

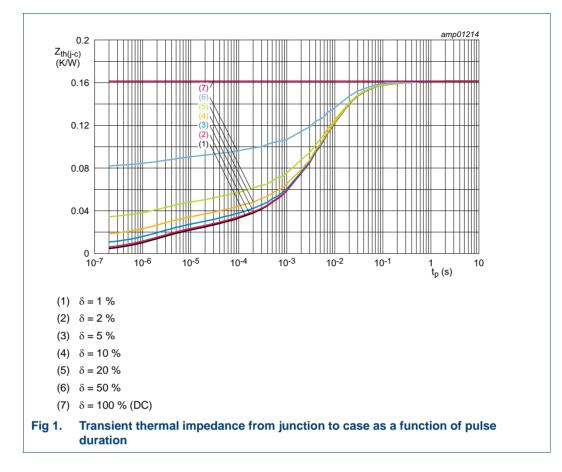
5. Thermal characteristics

Table 5. Thermal characteristics

Symbol	Parameter	Conditions		Тур	Unit
R _{th(j-c)}	thermal resistance from junction to case	$T_{case} = 90 \ ^{\circ}C; P_{L} = 500 \ W$	[1]	0.161	K/W
Z _{th(j-c)}	transient thermal impedance from junction to case	$T_{case} = 90 \text{ °C}; t_p = 100 \mu\text{s}; \\ \delta = 10 \%$	[2]	0.045	K/W

[1] R_{th(j-c)} is measured under RF conditions.

[2] See Figure 1.



6. Characteristics

Table 6. DC characteristics

 $T_j = 25$ °C; per section unless otherwise specified.

Symbol	Parameter	Conditions	Min	Тур	Max	Unit
V _{(BR)DSS}	drain-source breakdown voltage	V _{GS} = 0 V; I _D = 1.97 mA	108	-	-	V
V _{GS(th)}	gate-source threshold voltage	V _{DS} = 10 V; I _D = 197 mA	1.5	2.0	2.5	V
I _{DSS}	drain leakage current	$V_{GS} = 0 V; V_{DS} = 50 V$	-	-	1.4	μA
I _{DSX}	drain cut-off current	$V_{GS} = V_{GS(th)} + 3.75 V;$ $V_{DS} = 10 V$	27.3	35.6	-	A
I _{GSS}	gate leakage current	V _{GS} = 11 V; V _{DS} = 0 V	-	-	140	nA
R _{DS(on)}	drain-source on-state resistance	$V_{GS} = V_{GS(th)} + 3.75 V;$ I _D = 6.895 A	-	0.11	-	Ω

Table 7.AC characteristics

 $T_i = 25$ °C; per section unless otherwise specified.

Symbol	Parameter	Conditions	Min	Тур	Max	Unit
C _{rs}	feedback capacitance	$V_{GS} = 0 V; V_{DS} = 50 V; f = 1 MHz$	-	0.74	-	pF
C _{iss}	input capacitance	$V_{GS} = 0 V; V_{DS} = 50 V; f = 1 MHz$	-	193	-	pF
C _{oss}	output capacitance	$V_{GS} = 0 V; V_{DS} = 50 V; f = 1 MHz$	-	52.2	-	pF

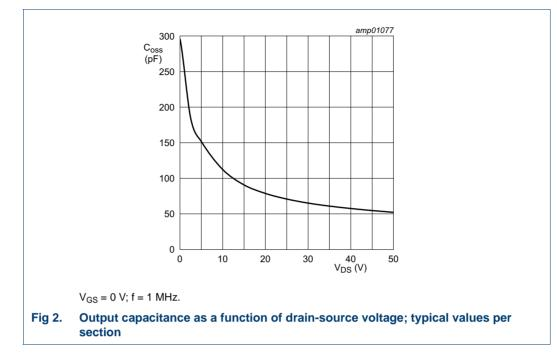


Table 8. RF characteristics

Test signal: CW pulsed; $t_p = 100 \ \mu s$; $\delta = 10 \ \%$; $f = 225 \ MHz$; RF performance at $V_{DS} = 50 \ V$; $I_{Dq} = 50 \ mA$ per section; $T_{case} = 25 \ ^{\circ}C$; unless otherwise specified; in a class-AB production test circuit.

Symbol	Parameter	Conditions	Min	Тур	Max	Unit
G _p	power gain	P _L = 500 W	24.5	25.7	-	dB
RL _{in}	input return loss	P _L = 500 W	-	-19	-15	dB
η _D	drain efficiency	P _L = 500 W	74	76	-	%

7. Test information

7.1 Ruggedness in class-AB operation

The BLF974P is capable of withstanding a load mismatch corresponding to VSWR = 40 : 1 through all phases under the following conditions: $V_{DS} = 50$ V; $I_{Dq} = 50$ mA per section; $P_L = 500$ W; f = 225 MHz; CW pulsed ($t_p = 100 \ \mu$ s; $\delta = 10 \ \%$).

7.2 Impedance information

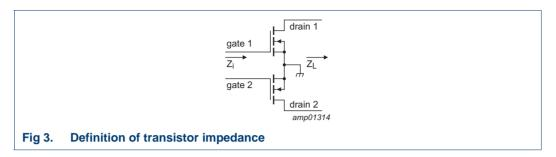


Table 9. Typical push-pull impedance

Simulated Z_i and Z_L device impedance; impedance info at $V_{DS} = 50$ V and $P_L = 500$ W.

f	Zi	ZL
(MHz)	(Ω)	(Ω)
225	1.4 – j9.2	8.4 + j3.3

7.3 Test circuit

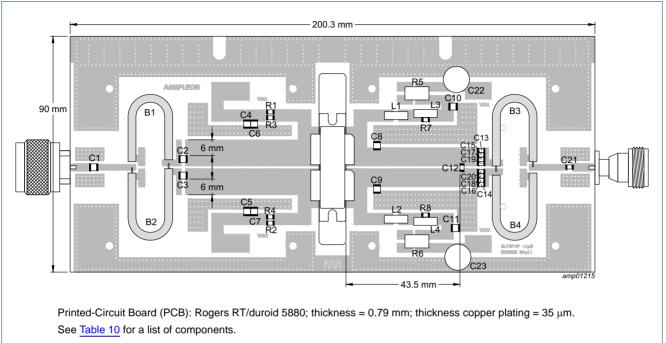


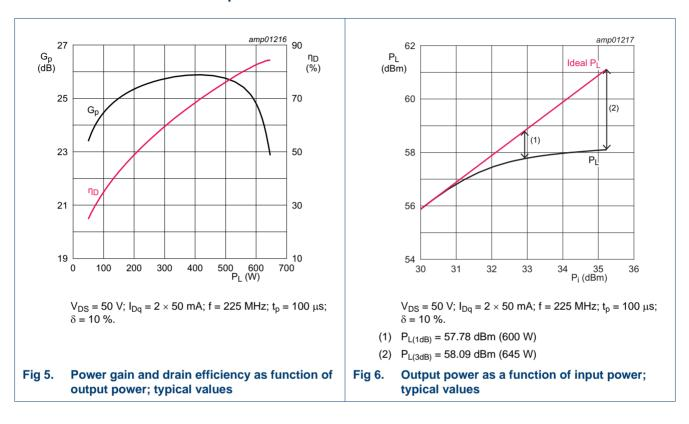
Fig 4. Component layout for class-AB production test circuit

Table 10. List of components

For test circuit see Figure 4.

Component	Description	Value	Remarks
C1, C6, C7, C21	multilayer ceramic chip capacitor	1 nF	ATC 100B
C2, C3	multilayer ceramic chip capacitor	68 pF	ATC 100B
C4, C5, C10, C11	multilayer ceramic chip capacitor	4.7 μF, 100 V	C3225X7S2A475K200AE
C8, C9	multilayer ceramic chip capacitor	51 pF	ATC 100B
C12	multilayer ceramic chip capacitor	20 pF	ATC 800B
C13, C14, C15, C16, C17, C18	multilayer ceramic chip capacitor	10 pF	ATC 800B
C19, C20	multilayer ceramic chip capacitor	20 pF	ATC 800B
C22, C23	electrolytic capacitor	1500 μF, 80 V	
R1, R2	resistor	10 Ω	SMD 1206
R3, R4	resistor	4.7 Ω	SMD 1206
R5, R6	resistor	0.01 Ω	Ohmite: FC4L110R010FER
R7, R8	resistor	$2 \times 3.6 \Omega$, 0.6 W	SMD 1206
L1, L2	1 mm copper wire	3 turns, D = 3 mm, I = 2.5 mm	
L3, L4	1 mm copper wire	4 turns, D = 3 mm, I = 3.5 mm	
B1, B2, B3, B4	coaxial line	50 Ω, 58 mm	HUBER+SUHNER: EZ-141-AL-TP-M17

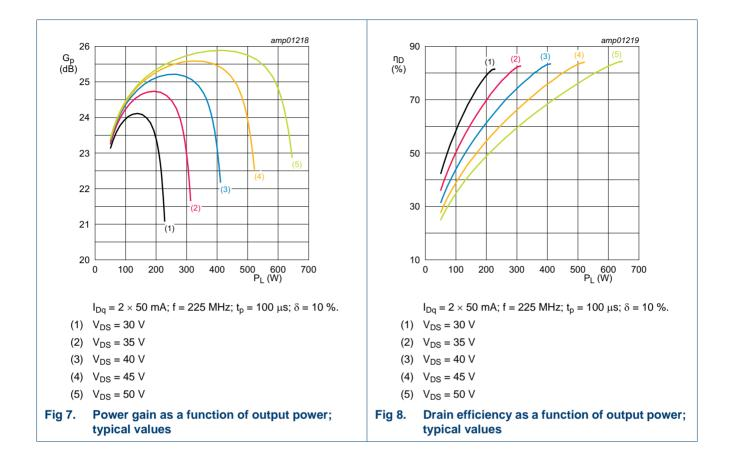
7.4 Graphical data



7.4.1 1-Tone CW pulsed

HF / VHF power LDMOS transistor

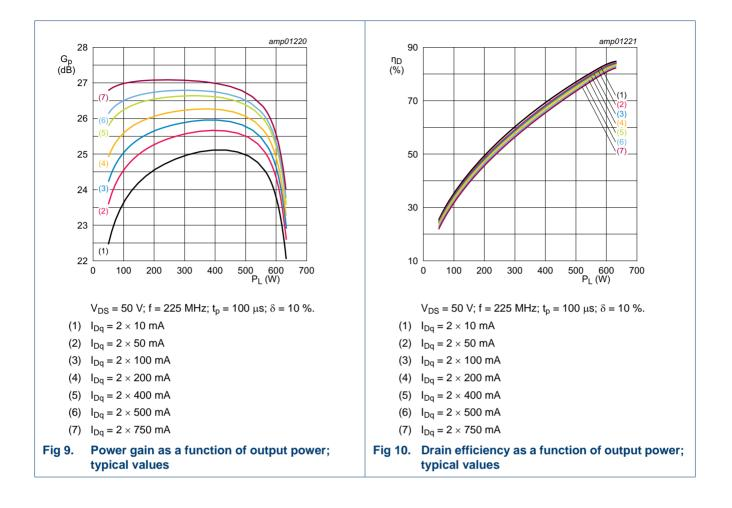
BLF974P



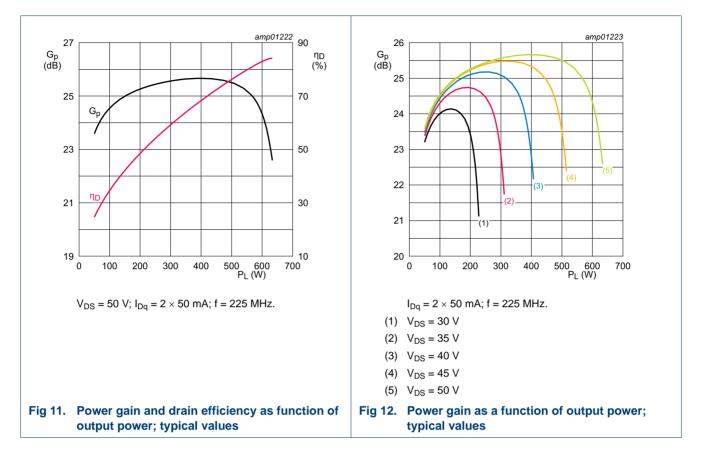
Product data sheet

HF / VHF power LDMOS transistor

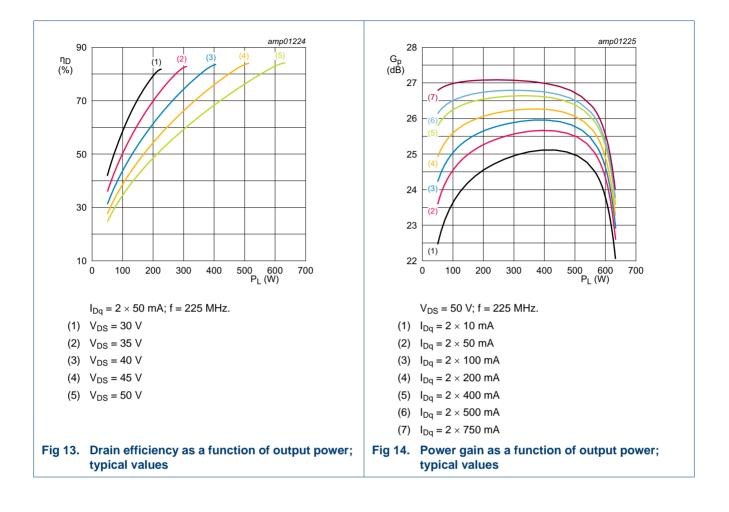
BLF974P



7.4.2 1-Tone CW

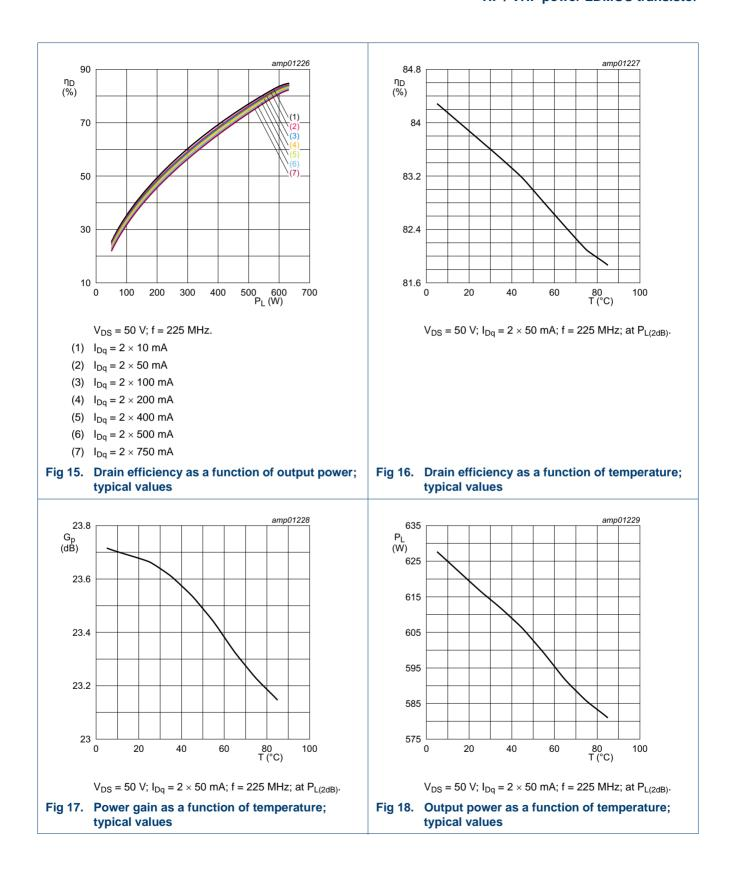


BLF974P HF / VHF power LDMOS transistor

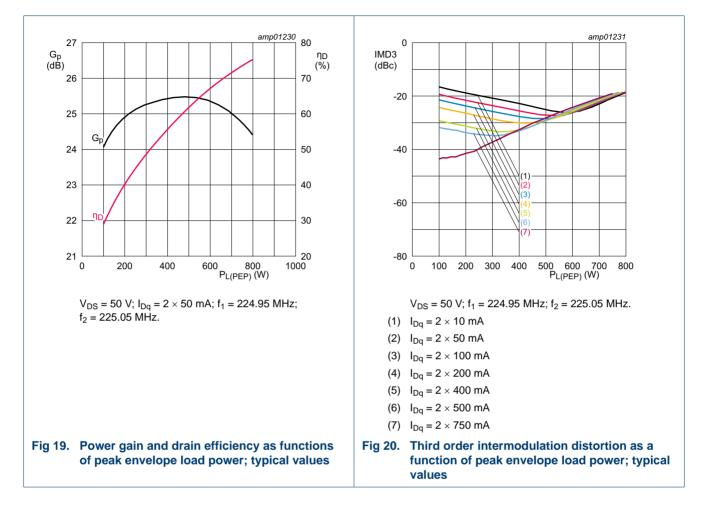


HF / VHF power LDMOS transistor

BLF974P



7.4.3 2-Tone CW



8. Package outline

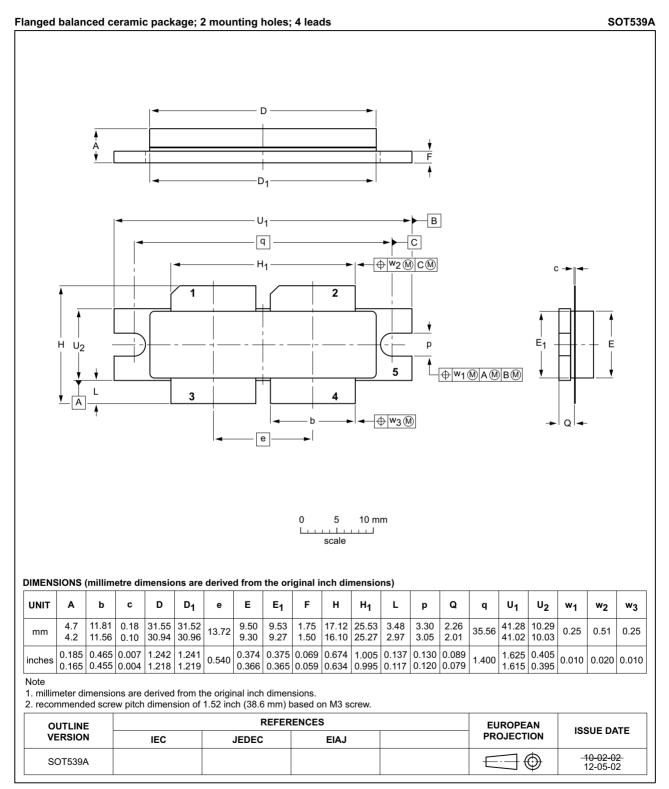


Fig 21. Package outline SOT539A

BLF974P

9. Handling information

CAUTION



This device is sensitive to ElectroStatic Discharge (ESD). Observe precautions for handling electrostatic sensitive devices.

Such precautions are described in the ANSI/ESD S20.20, IEC/ST 61340-5, JESD625-A or equivalent standards.

Table 11.ESD sensitivity

ESD model	Class
Charged Device Model (CDM); According to ANSI/ESDA/JEDEC standard JS-002	C2A [1]
Human Body Model (HBM); According to ANSI/ESDA/JEDEC standard JS-001	2 [2]

[1] CDM classification C2A is granted to any part that passes after exposure to an ESD pulse of 500 V.

[2] HBM classification 2 is granted to any part that passes after exposure to an ESD pulse of 2000 V.

10. Abbreviations

Table 12. Abbreviations		
Acronym	Description	
CW	Continuous Wave	
HF	High Frequency	
LDMOS	Laterally Diffused Metal-Oxide Semiconductor	
MTF	Median Time to Failure	
RoHS	Restriction of Hazardous Substances	
SMD	Surface Mounted Device	
VHF	Very High Frequency	
VSWR	Voltage Standing Wave Ratio	

11. Revision history

Table 13.Revision history

Document ID	Release date	Data sheet status	Change notice	Supersedes	
BLF974P v.2	20220613	Product data sheet	-	BLF974P v.1	
Modifications:	 <u>Section 7.1 on page 4</u>: changed value of VSWR from 13 : 1 to 40 : 1 <u>Section 12.2 on page 16</u>: updated section <u>Section 12.3 on page 16</u>: updated section 				
BLF974P v.1	20200326	Product data sheet	-	-	

12. Legal information

12.1 Data sheet status

Document status ^{[1][2]}	Product status ^[3]	Definition
Objective [short] data sheet	Development	This document contains data from the objective specification for product development.
Preliminary [short] data sheet	Qualification	This document contains data from the preliminary specification.
Product [short] data sheet	Production	This document contains the product specification.

[1] Please consult the most recently issued document before initiating or completing a design.

[2] The term 'short data sheet' is explained in section "Definitions".

[3] The product status of device(s) described in this document may have changed since this document was published and may differ in case of multiple devices. The latest product status information is available on the Internet at URL http://www.ampleon.com.

12.2 Definitions

Draft — The document is a draft version only. The content is still under internal review and subject to formal approval, which may result in modifications or additions. Ampleon does not give any representations or warranties as to the accuracy or completeness of information included herein and shall have no liability for the consequences of use of such information.

Short data sheet — A short data sheet is an extract from a full data sheet with the same product type number(s) and title. A short data sheet is intended for quick reference only and should not be relied upon to contain detailed and full information. For detailed and full information see the relevant full data sheet, which is available on request via the local Ampleon sales office. In case of any inconsistency or conflict with the short data sheet, the full data sheet shall prevail.

Product specification — The information and data provided in a Product data sheet shall define the specification of the product as agreed between Ampleon and its customer, unless Ampleon and customer have explicitly agreed otherwise in writing. An agreement according to which the functions and qualities of Ampleon products exceed those described in the Product data sheet is invalid.

12.3 Disclaimers

Maturity — After the relevant product(s) have passed the Release Gate in Ampleon's release process, Ampleon will confirm the final version in writing.

Limited warranty and liability — Ampleon uses its best efforts to keep the information in this document accurate and reliable. However, Ampleon gives no representations or warranties, expressed or implied, as to the accuracy or completeness of such information and assumes no liability for the consequences of the use of such information. Ampleon is not liable for content provided by an external information source.

In no event and irrespective of the legal basis (contract, tort (including negligence) statutory liability, misrepresentation, indemnity or any other area of law) shall Ampleon be liable for any indirect, incidental, punitive, special or consequential damages (including but without limitation loss of profit or revenue, loss of use or loss of production, loss of data, cost of capital, cost of substitute goods, property damage external to the Ampleon products and any damage, expenditure or loss arising out of such damage, business interruption, costs related to the removal or replacement of any products or rework charges) or any of the foregoing suffered by any third party.

Notwithstanding any damages that customer might incur for any reason whatsoever, Ampleon's aggregate and cumulative liability towards customer for the products described herein shall be limited in accordance with the *Terms and conditions of commercial sale* of Ampleon.

Right to make changes — Ampleon reserves the right to change information including but without limitation specifications and product descriptions published in this document at any time and without notice. This document supersedes and replaces all information regarding these products supplied prior to the publication hereof.

Suitability for use — Ampleon products are not designed, authorized or warranted to be suitable for use in life support, life-critical or safety-critical systems or equipment, nor in applications where failure or malfunction of an Ampleon product can reasonably be expected to result in personal injury, death or severe property or environmental damage. Insofar as a customer or another party nevertheless uses Ampleon products unlawfully for such purposes. Ampleon and its suppliers are not liable for any damages.

Applications — Applications that are described herein for any of these products are for illustrative purposes only. Ampleon makes no representation or warranty that such applications will be suitable for the specified use without further testing or modification.

Customers are responsible for the design and operation of their applications and products using Ampleon products, and Ampleon is not liable for any assistance with applications or customer product design. It is customer's sole responsibility to determine whether the Ampleon product is suitable and fit for the customer's applications and products planned, as well as for the planned application and use of customer's third party customer(s). Customers shall provide appropriate design and operating safeguards to minimize the risks associated with their applications and products.

Ampleon is not liable related to any default, damage, costs or problem which is based on any weakness or default in the customer's applications or products, or the application or use by customer's third party customer(s). Customer is responsible for and shall do all necessary testing for the customer's applications and products using Ampleon products in order to avoid a default of the applications and the products or of the application or use by customer's. Ampleon is not liable in this respect.

Limiting values — Stress above one or more limiting values (as defined in the Absolute Maximum Ratings System of IEC 60134) will cause permanent damage to the device. Limiting values are stress ratings only and (proper) operation of the device at these or any other conditions above those given in the Recommended operating conditions section (if present) or the Characteristics sections of this document is not guaranteed. Constant or repeated exposure to limiting values will permanently and irreversibly affect the quality and reliability of the device.

Terms and conditions of commercial sale — Ampleon products are sold subject to the general terms and conditions of commercial sale, as published at http://www.ampleon.com/terms, unless otherwise agreed in a valid written individual agreement. In the event of signing an individual agreement the terms and conditions of the respective agreement shall apply. Ampleon hereby expressly objects to and rejects the validity of customer's terms and conditions regarding the purchase of Ampleon products by customer.

No offer to sell or license — Nothing in this document may be interpreted or construed as an offer to sell products that is open for acceptance or the grant, conveyance or implication of any license under any copyrights, patents or other industrial or intellectual property rights.

Export control — This document as well as the item(s) described herein may be subject to export control regulations. Export might require a prior authorization from competent authorities.

Non-automotive qualified products — Unless this data sheet expressly states that this specific Ampleon product is automotive qualified, the product is not suitable for automotive use. It is neither qualified nor tested in accordance with automotive testing or application requirements. Ampleon is not liable for inclusion and/or use of non-automotive qualified products in automotive equipment or applications.

In the event that customer breaches this and uses the products for design and use in automotive applications in accordance with automotive specifications and standards, (a) Ampleon gives no warranty, representation or other guarantees of any kind with respect to such automotive applications, use and specifications, and (b) such use is solely and exclusively at customer's own risk, and (c) customer fully indemnifies Ampleon against any and all liability, damages or failed product claims, including against third parties, arising out of customer's design and use of the product for automotive applications.

Translations — A non-English (translated) version of a document is for reference only. The English version shall prevail in case of any discrepancy between the translated and English versions.

12.4 Trademarks

Notice: All referenced brands, product names, service names and trademarks are the property of their respective owners.

13. Contact information

For more information, please visit: <u>http://www.ampleon.com</u> For sales office addresses, please visit: <u>http://www.ampleon.com/sales</u>

14. Contents

1	Product profile 1
1.1	General description 1
1.2	Features and benefits 1
1.3	Applications 1
2	Pinning information 2
3	Ordering information 2
4	Limiting values 2
5	Thermal characteristics 2
6	Characteristics 3
7	Test information 4
7.1	Ruggedness in class-AB operation 4
7.2	Impedance information 5
7.3	Test circuit
7.4	Graphical data 7
7.4.1	1-Tone CW pulsed 7
7.4.2	1-Tone CW 10
7.4.3	2-Tone CW 13
8	Package outline 14
9	Handling information 15
10	Abbreviations 15
11	Revision history 15
12	Legal information 16
12.1	Data sheet status 16
12.2	Definitions
12.3	Disclaimers 16
12.4	Trademarks 17
13	Contact information 17
14	Contents 18

Please be aware that important notices concerning this document and the product(s) described herein, have been included in section 'Legal information'.

© Ampleon Netherlands B.V. 2022.

All rights reserved.

For more information, please visit: http://www.ampleon.com For sales office addresses, please visit: http://www.ampleon.com/sales

Date of release: 13 June 2022 Document identifier: BLF974P