AR181109

BLA9H0912L(S)-250, 960MHz to 1215MHz

AMPLEON

v1.0 — 14th September 2018

Application Report

Document information		
Status Company Public		
Author(s)	Hans Mollee	
Abstract	Measurement results of a Class-AB design for the 960MHz to 1215MHz band (TACAN) with the BLA9H0912L(S)-250	

AMPLEON AR181109

BLA9H0912L(S)-250

960MHz to 1215MHz

1. Revision History

Table '	1 - 1	Report	revisions

Revision	Date	Description	Author
1.0	20180829	Initial document	Hans Mollee

2. Contents

1.	Revision History	2
2.	Contents	
3.	List of figures	
4.	List of tables	
5.	General description	
6.1	Performance Details.	
7	Hardware	
6.	Legal information	
6.1	Definitions	
6.2	Disclaimers	
6.3	Trademarks	10
6.4	Contact information	10

3. List of figures

Figure 1	PLOAD VS PIN	.4
Figure 2	Gain vs PLOAD	.5
	Drain efficiency vs P _{LOAD}	
	Compression curve	
	P _{XdB} curves.	
	Performance at 275W	
i iguie o.	1 enormance at 275W	.,


4. List of tables

Table 1:	.Report revisions	.2
Table 2:	.Board specifications	o
Table 3	Device specifics	q

5. General description

This report presents the measurement results of the Class-AB demo AR181109. The device used is a BLA9H0912L(S)-250, 9th generation LDMOS in a ceramic SOT502-package. The demo is designed for TACAN-applications in the 960MHz to 1215MHz frequency band.

The PCB has been designed on Rodgers RO4360G2, h=0.61mm, ϵ_R =6.15, 35um double sided copper. Supply voltage (drain-source) is 50V.The gate bias voltage is connected to the Vg terminals on the input board. To set the drain quiescent current, slowly increase V_{GS} until the I_{DQ} will be 100 mA, starting at about 1V. The intention of this report is to obtain feedback from customers with respect to the (broadband) performance of the device as this is at the beginning of the development cycle.





AMPLEON AR181109

BLA9H0912L(S)-250 960MHz to 1215MHz

6.1 Performance Details.

The pulse format used is for TACAN-applications that use a $128\mu s$ pulse with a duty cycle of 10%. The power sweep was performed up to 3 dB gain compression.

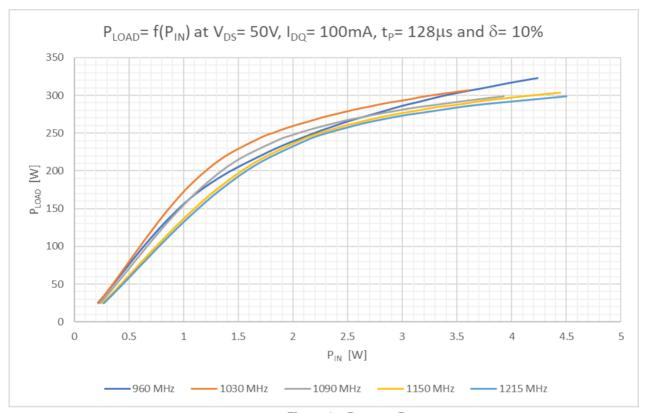


Figure 1 PLOAD VS PIN

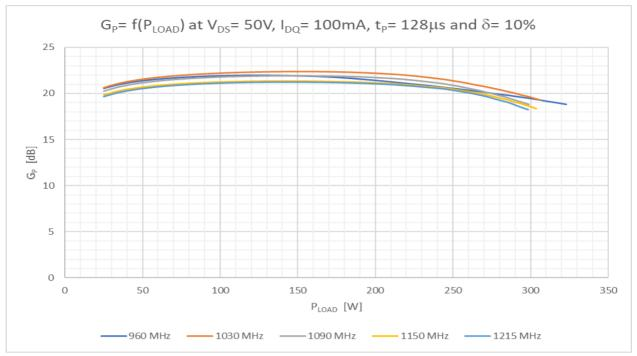


Figure 2 Gain vs PLOAD

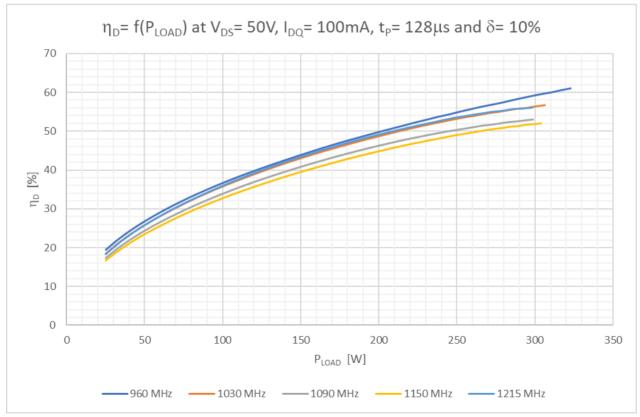


Figure 3 Drain efficiency vs PLOAD

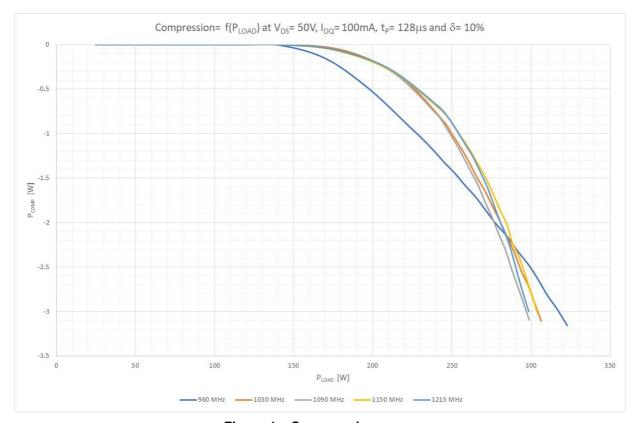


Figure 4 Compression curve

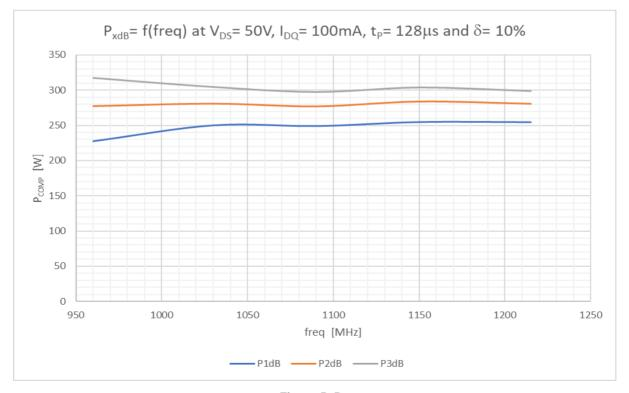


Figure 5: P_{XdB} curves.

960MHz to 1215MHz

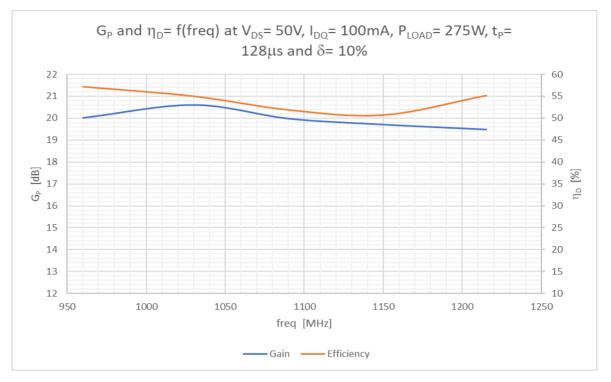
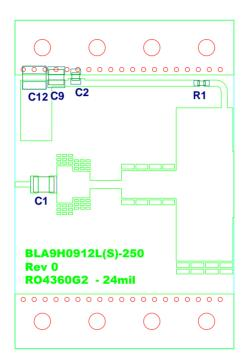


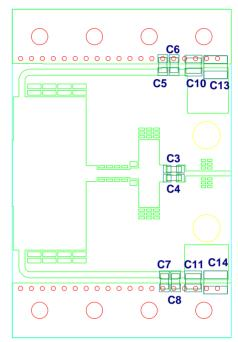
Figure 6: Performance at 275W.

BLA9H0912L(S)-250

960MHz to 1215MHz

7 Hardware





100 H53

Components list application circuit.

C1, C2	200 pF	ATC800B
C3, C4	180 pF	ATC800B
C5, C6, C7, C8	75 pF	ATC800B
C9, C10, C11	1 nF	ATC100B
C12, C13, C14	$4.7 \mu F - 100 V$	GMR42 258K7S 475K
R1	5.1 Ω	0603 SMD Resistor

PCB Material: Rogers 4360G2, thickness 0.61 mm (24 mil) or equivalent, ϵ_R = 6.15, Cu = 35 micron

BLA9H0912L(S)-250 960MHz to 1215MHz

Table 2: Board specifications

Parameter	Value
Manufacturer	Rogers
Туре	RO4360G
Thickness	24 mil, 0.61 mm
Layers	2, top/bottom. Bottom all copper

Table 3: Device specifics

Parameter	Value
Manufacturer	Ampleon
Device	BLA9H0912L(S)-250
Marking	BLA9H0912L(S)-250, RFA D182771
Comments	Engineering sample

AMPLEON AR181109

BLA9H0912L(S)-250 960MHz to 1215MHz

6. Legal information

6.1 Definitions

Draft — The document is a draft version only. The content is still under internal review and subject to formal approval, which may result in modifications or additions. Ampleon does not give any representations or warranties as to the accuracy or completeness of information included herein and shall have no liability for the consequences of use of such information.

6.2 Disclaimers

Limited warranty and liability — Information in this document is believed to be accurate and reliable. However, Ampleon does not give any representations or warranties, expressed or implied, as to the accuracy or completeness of such information and shall have no liability for the consequences of use of such information. Ampleon takes no responsibility for the content in this document if provided by an information source outside of Ampleon

In no event shall Ampleon be liable for any indirect, incidental, punitive, special or consequential damages (including - without limitation - lost profits, lost savings, business interruption, costs related to the removal or replacement of any products or rework charges) whether or not such damages are based on tort (including negligence), warranty, breach of contract or any other legal theory.

Notwithstanding any damages that customer might incur for any reason whatsoever, Ampleon's aggregate and cumulative liability towards customer for the products described herein shall be limited in accordance with the Terms and conditions of commercial sale of Ampleon.

Right to make changes — Ampleon reserves the right to make changes to information published in this document, including without limitation specifications and product descriptions, at any time and without notice. This document supersedes and replaces all information supplied prior to the publication hereof.

Suitability for use — Ampleon products are not designed, authorized or warranted to be suitable for use in life support, life-critical or safety-critical systems or equipment, nor in applications where failure or malfunction of an Ampleon product can reasonably be expected to result in personal injury, death or severe property or environmental damage. Ampleon and its suppliers accepts no liability for inclusion and/or use of Ampleon products in

such equipment or applications and therefore such inclusion and/or use is at the customer's own risk.

Applications — Applications that are described herein for any of these products are for illustrative purposes only. Ampleon makes no representation or warranty that such applications will be suitable for the specified use without further testing or modification.

Customers are responsible for the design and operation of their applications and products using Ampleon products, and Ampleon accepts no liability for any assistance with applications or customer product design. It is customer's sole responsibility to determine whether the Ampleon product is suitable and fit for the customer's applications and products planned, as well as for the planned application and use of customer's third party customer(s). Customers should provide appropriate design and operating safeguards to minimize the risks associated with their applications and products.

Ampleon does not accept any liability related to any default, damage, costs or problem which is based on any weakness or default in the customer's applications or products, or the application or use by customer's third party customer(s). Customer is responsible for doing all necessary testing for the customer's applications and products using Ampleon products in order to avoid a default of the applications and the products or of the application or use by customer's third party customer(s). Ampleon does not accept any liability in this respect.

Export control — This document as well as the item(s) described herein may be subject to export control regulations. Export might require a prior authorization from competent authorities.

6.3 Trademarks

Notice: All referenced brands, product names, service names and trademarks are the property of their respective owners.

Any reference or use of any 'NXP' trademark in this document or in or on the surface of Ampleon products does not result in any claim, liability or entitlement vis-à-vis the owner of this trademark. Ampleon is no longer part of the NXP group of companies and any reference to or use of the 'NXP' trademarks will be replaced by reference to or use of Ampleon's own trademarks.

6.4 Contact information

For more information, please visit: http://www.ampleon.com

For sales office addresses, please visit: http://www.ampleon.com/sales