AR191150
BLP0408H9S30, 470 to 860Mhz
v1.0 — 4 October 2019 **AMPLEON**

Application Report

Document information				
Status Company Public				
Author(s) Harrie Rahangmetan				
Abstract Measurement results of a Class AB broadband amplifier design with BLP0408H9S30 for 470 to 860Mhz				

AR191150

BLP0408H9S30 470 to 860Mhz

1. Revision History

Table 1: Report revisions

Revision	Date	Description	Author
1.0	2019-10-04	final version	Harrie Rahangmetan

2. Contents

1.	Revision History
2.	Contents
3.	List of figures
4.	List of tables
5.	General description
6.	Biasing and practical aspects
7.	Performance Summary
8.	Performance Details
8.1	DVB-T measurement of AR191150.
8.2	Pulsed CW power of AR191150
9.	Hardware
9.1	
9.1 9.2	Board Image
•	Board Image Copper Layout
9.2	Board Image Copper Layout Component Mapping
9.2 9.3	Board Image Copper Layout
9.2 9.3 9.4	Board Image Copper Layout Component Mapping Bill of materials
9.2 9.3 9.4 9.5	Board Image Copper Layout Component Mapping Bill of materials Board material
9.2 9.3 9.4 9.5 9.6	Board Image Copper Layout Component Mapping Bill of materials Board material Device markings Legal information
9.2 9.3 9.4 9.5 9.6 10.	Board Image Copper Layout Component Mapping Bill of materials Board material Device markings Legal information Definitions
9.2 9.3 9.4 9.5 9.6 10.	Board Image Copper Layout Component Mapping Bill of materials Board material Device markings Legal information Definitions Disclaimers

3. List of figures

Figure 1	DVB-T, Gain and Efficiency vs Frequency @ 6Wavg	4
	DVB-T, Gain and Shoulder vs Frequency @ 6Wavg	
	DVB-T, CCDF and Efficiency vs Frequency @ 6Wavg	
	Pulsed CW (100us, 10%), Gain and Efficiency vs Pout	
Figure 5	Picture of AR191150,top view	6
Figure 6	Picture of AR191150,side view	6
Figure 7	Layout drawing	7
	Component drawing	
	PCB definition	

4. List of tables

Table 1:	Report revisions	2
	Performance summary, in band 470-700Mhz	
	Bill of Materials	
Table 4:	Board specifications	8
Table 5:	Device specifics	8

AR191150 **AMPLEON** BLP0408H9S30

5. General description

This report presents the measurement results of the Class AB broadband amplifier demo AR191150. The device BLP0408H9S30 used is 6 Wavg DVB-T in a TO270 straight lead package. The presented demo is tuned for the frequency band 470 to 860Mhz.

6. Biasing and practical aspects

The efficiency presented is based on the current of the drain feed only. I.e. the biasing currents for the gate circuitry have not been included.

The biasing is as follows:

 V_{DD} 50V

Start with 1.8V and increase until there will be an I_{DQ}=60mA V_{GS}

7. Performance Summary

Table 2: Performance summary, in band 470-700Mhz

Parameter	Condition-1	Condition-2	Unit	Pulsed CW	DVB-T
Power		Idq_=1x 0.06A	W		6
Gain		Idq_=1x 0.06A	dB		>18.3
Efficiency		Idq_=1x 0.06A	%		>25
P _{3dB}	100µs/10%	Idq_=1x 0.06A	W	>35	-
PAR output signal	CCDF0.01%	Idq_=1x 0.06A	dB		> 8.3
Shoulder distance ¹		ldq =1x 0.06A	dBc		< -33

Note 1: Input PAR DVB-T signal 9.5dB @ CCDF0.01%

470 to 860Mhz

BLP0408H9S30 470 to 860Mhz

8. Performance Details

The amplifier was measured with a DVB-T 8K signal (8Mhz signal bandwidth) and with a pulsed CW signal. Shoulder distance is measured at 4.3Mhz from center frequency.

8.1 DVB-T measurement of AR191150

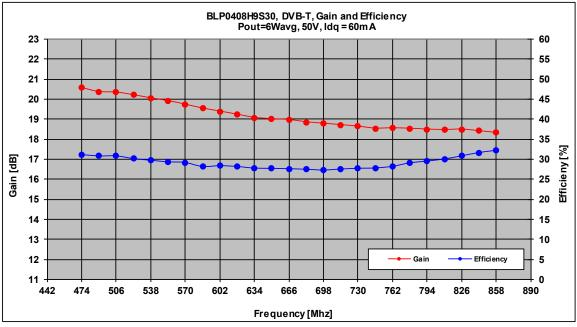


Figure 1 DVB-T, Gain and Efficiency vs Frequency @ 6Wavg

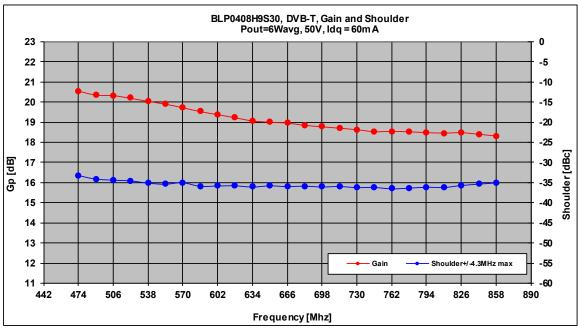


Figure 2 DVB-T, Gain and Shoulder vs Frequency @ 6Wavg

BLP0408H9S30 470 to 860Mhz

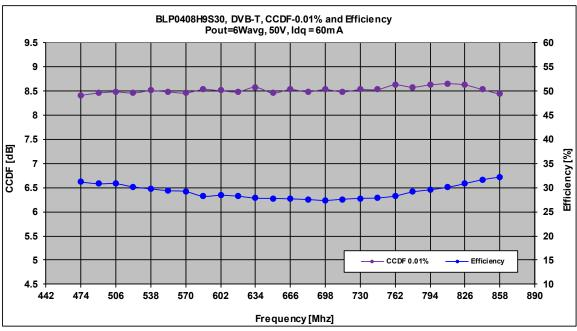


Figure 3 DVB-T, CCDF and Efficiency vs Frequency @ 6Wavg

8.2 Pulsed CW power of AR191150

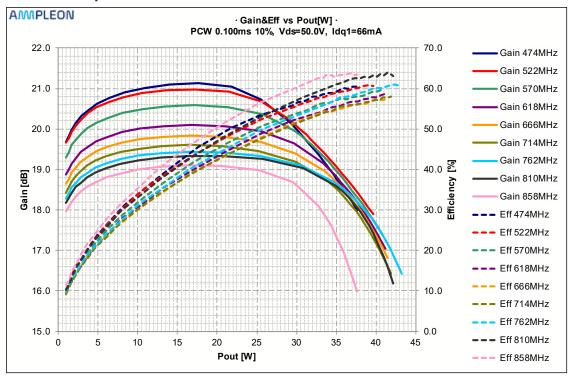


Figure 4 Pulsed CW (100us, 10%), Gain and Efficiency vs Pout

BLP0408H9S30 470 to 860Mhz

9. Hardware

9.1 Board Image




Figure 5 Picture of AR191150,

top view




Figure 6 Picture of AR191150,

side view

BLP0408H9S30 470 to 860Mhz

9.2 Copper Layout

Layout including dimensions.

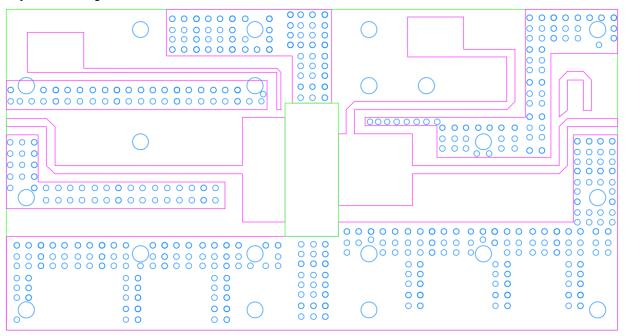


Figure 7 Layout drawing

9.3 Component Mapping

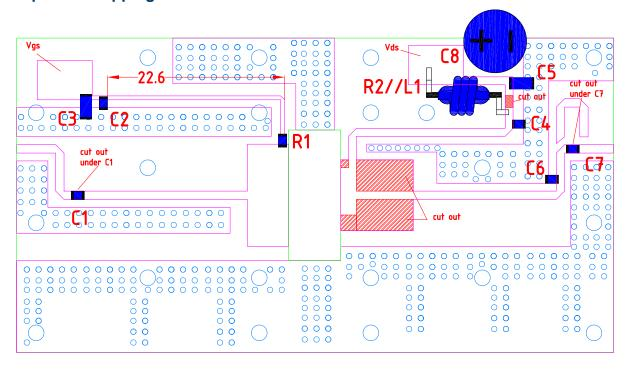


Figure 8 Component drawing

AMPLEON AR191150
BLP0408H9S30 470 to 860Mhz

9.4 Bill of materials

Table 3: Bill of Materials

Description	Value	Case	Supplier	Remark
C1, C2, C4, C7	100pF	ATC800A	ATC	
C3, C5	4.7uF / 100V		Murata	GRM31CC72A475KE11L
C6	3.9pF	ATC800A	ATC	
C8	470uF / 63V		Panasonic	Electrolytic Capacitor
R1	4.7 kΩ	0805	SMD	
R2	10 Ohm 0.3W			
L1	5 turns 0.5 mm copper			
PCB Material: Rogers 4350	B, thickness 0.508 mm (20 mil) or	equivalent,	Er = 3.48, Cu = 3	5 micron

9.5 Board material

Table 4: Board specifications

Parameter	Value	alue thickness metallisation	
Manufacturer	Rogers	ogers	
Pcb	RO4350B 20mil 35μ Cu, ground layer full Cu		35μ Cu, ground layer full Cu

Figure 9 PCB definition

9.6 Device markings

Table 5: Device specifics

Parameter	Value		
Manufacturer	Ampleon	Ampleon	
Device	BLP0408H9S30		
Marking	WP905E221, rHN1922		
Comments			

BLP0408H9S30 470 to 860Mhz

10.Legal information

10.1 Definitions

Draft — The document is a draft version only. The content is still under internal review and subject to formal approval, which may result in modifications or additions. Ampleon does not give any representations or warranties as to the accuracy or completeness of information included herein and shall have no liability for the consequences of use of such information.

10.2 Disclaimers

Limited warranty and liability — Information in this document is believed to be accurate and reliable. However, Ampleon does not give any representations or warranties, expressed or implied, as to the accuracy or completeness of such information and shall have no liability for the consequences of use of such information. Ampleon takes no responsibility for the content in this document if provided by an information source outside of Ampleon.

In no event shall Ampleon be liable for any indirect, incidental, punitive, special or consequential damages (including - without limitation - lost profits, lost savings, business interruption, costs related to the removal or replacement of any products or rework charges) whether or not such damages are based on tort (including negligence), warranty, breach of contract or any other legal theory.

Notwithstanding any damages that customer might incur for any reason whatsoever, Ampleon's aggregate and cumulative liability towards customer for the products described herein shall be limited in accordance with the Terms and conditions of commercial sale of Ampleon.

Right to make changes — Ampleon reserves the right to make changes to information published in this document, including without limitation specifications and product descriptions, at any time and without notice. This document supersedes and replaces all information supplied prior to the publication hereof.

Suitability for use — Ampleon products are not designed, authorized or warranted to be suitable for use in life support, life-critical or safety-critical systems or equipment, nor in applications where failure or malfunction of an Ampleon product can reasonably be expected to result in personal injury, death or severe property or environmental damage. Ampleon and its suppliers accepts no liability for inclusion and/or use of Ampleon products in such equipment or applications and therefore such inclusion and/or use is at the customer's own risk.

Applications — Applications that are described herein for any of these products are for illustrative purposes only. Ampleon makes no representation or warranty that such applications will be suitable for the specified use without further testing or modification.

Customers are responsible for the design and operation of their applications and products using Ampleon products, and Ampleon accepts no liability for any assistance with applications or customer product design. It is customer's sole responsibility to determine whether the Ampleon product is suitable and fit for the customer's applications and products planned, as well as for the planned application and use of customer's third party customer(s). Customers should provide appropriate design and operating safeguards to minimize the risks associated with their applications and products.

Ampleon does not accept any liability related to any default, damage, costs or problem which is based on any weakness or default in the customer's applications or products, or the application or use by customer's third party customer(s). Customer is responsible for doing all necessary testing for the customer's applications and products using Ampleon products in order to avoid a default of the applications and the products or of the application or use by customer's third party customer(s). Ampleon does not accept any liability in this respect.

Export control — This document as well as the item(s) described herein may be subject to export control regulations. Export might require a prior authorization from competent authorities.

10.3 Trademarks

Notice: All referenced brands, product names, service names and trademarks are the property of their respective owners.

Any reference or use of any 'NXP' trademark in this document or in or on the surface of Ampleon products does not result in any claim, liability or entitlement vis-à-vis the owner of this trademark. Ampleon is no longer part of the NXP group of companies and any reference to or use of the 'NXP' trademarks will be replaced by reference to or use of Ampleon's own trademarks.

10.4 Contact information

For more information, please visit: http://www.ampleon.com

For sales office addresses, please visit: http://www.ampleon.com/sales