AR191005 BLP0427M9S20G, 1450-1550MHz v1.0 — 06-February-2019



Document information					
Status Company Public					
Author(s)	Author(s) Harrie Rahangmetan				
Abstract Measurement results of a Class AB design for the 1450-1550MHz band with the BLP0427M9S20G					

BLP0427M9S20G

1450-1550MHz

1. Revision History

Table 1: Report revisions							
Revision	Date	Description	Author				
1.0	20190206	Initial document	Harrie Rahangmetan				

2. Contents

1.	Revision History	2
2.	Contents	
3.	List of figures	2
4.	List of tables	2
5.	Introduction	3
5.1	General description	3
5.2	Test object details	3
5.3	Used Test signals	
5.4	Test circuit	
6.	Measurement Results	
6.1	Summary CW Power Sweeps	
6.2	Gain & Efficiency @ Frequency=1450-1500-1550MHz CW	
6.3	Summary CW-Pulsed Power Sweeps	
6.4	Gain & Efficiency @ Frequency=1450-1500-1550MHz CW-Pulsed	
6.5	Appendix A – PCB Layout	
6.6	PCB Layout Drawing	
6.7 6.8	Component list	
0.0 7.	Remark	
••	Photo's Demo Board	
8.	Legal information	
8.1	Definitions	-
8.2	Disclaimers	
8.3	Trademarks	
8.4	Contact information	ð

3. List of figures

Figure 1 (CW	.Gain and Efficiency vs Pout [dBm]	.4
		.Gain and Efficiency vs Pout [dBm]	
		.Layout Drawing	
		.Top View Demo Board	
		.Side View Demo Board	

4. List of tables

Table 1:	.Report revisions	2
Table 2:		ô

BLP0427M9S20G

5. Introduction

5.1 General description

This document shows the measurement results of a 1450-1550MHz demo amplifier (Board AR191005) with 1x BLP0427M9S20G.

5.2 Test object details

Transistor type:	BLP0427M9S20G (Soldered down)
Production code:	TNH1830
Package:	SOT1483-1
Board:	BLP0427M9S20_1800MHz_PCB
Demo number:	AR191005

5.3 Used Test signals

CW:	CW
CW-Pulsed:	100us,10%

5.4 Test circuit

A description of this circuit can be found in Appendix A.

Supply voltage (drain-source) is typical 28V. The total Idq will be 120mA (Vgs=2.25V).

AR191005

1450-1550MHz

AR191005

BLP0427M9S20G

1450-1550MHz

6. Measurement Results

6.1 Summary CW Power Sweeps

Freq [MHz]	P1dB [dBm]*	P1dB [W]*	G@P1dB [dB]*	Eff@P1dB [%]*	P3dB [dBm]*	P3dB [W]*	G@P3dB [dB]*	Eff@P3dB [%]*
1450.00	44.6	28.78	18.3	53.1	45.3	33.61	16.3	54.8
1500.00	43.9	24.37	18.8	51.7	44.5	28.50	16.8	53.0
1550.00	43.4	21.86	18.0	47.3	44.8	30.12	16.0	53.3

6.2 Gain & Efficiency @ Frequency=1450-1500-1550MHz CW

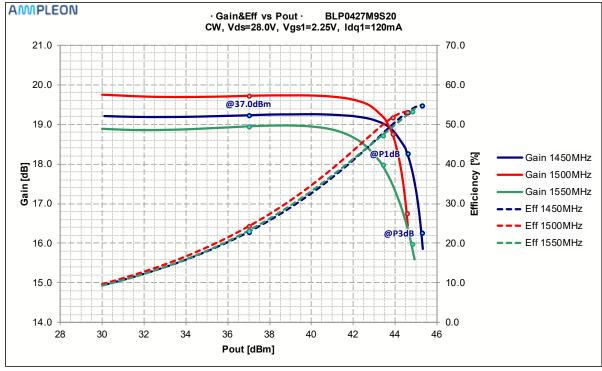


Figure 1 CW Gain and Efficiency vs Pout [dBm]

BLP0427M9S20G

1450-1550MHz

6.3 Summary CW-Pulsed Power Sweeps

Freq [MHz]	P1dB [dBm]*	P1dB [W]*	G@P1dB [dB]*	Eff@P1dB [%]*	P3dB [dBm]*	P3dB [W]*	G@P3dB [dB]*	Eff@P3dB [%]*
1450.00	44.7	29.77	18.5	53.2	45.5	35.64	16.5	55.4
1500.00	44.1	25.55	18.9	52.1	44.7	29.49	16.9	53.0
1550.00	43.7	23.44	18.2	48.3	45.1	32.12	16.2	54.5

6.4 Gain & Efficiency @ Frequency=1450-1500-1550MHz CW-Pulsed

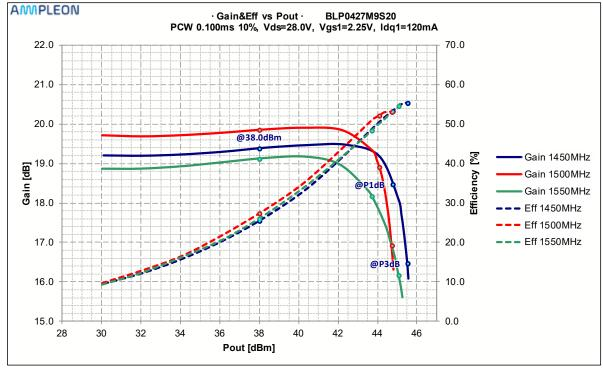


Figure 2 CW-Pulsed Gain and Efficiency vs Pout [dBm]

AR191005 1450-1550MHz

BLP0427M9S20G

6.5 Appendix A – PCB Layout

6.6 PCB Layout Drawing

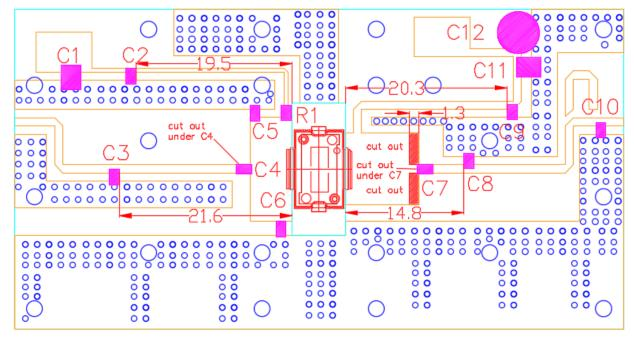


Figure 3 PCB Layout Drawing

6.7 Component list

Table 2: Component list

Designator	Description	Manufacturer	Part #
C1, C11	1uF	Murata	
C2, C7, C9	12pF (C1)	ATC	600F
C3	1.3pF (D0)	ATC	600F
C4	6.2pF (V0)	ATC	600F
C5	3.9pF (Q0)	ATC	600F
C6	4.3pF (R0)	ATC	600F
C8	5.6pF (U0)	ATC	600F
C10	0.8pF (t0)	ATC	600F
C36	220uF, 63 V electrolytic SMT		
R1	5.10hm 0805		

PC-board Material: 20 mil thick. RO4350, 1oz copper each side

6.8 Remark

Please be aware the positions of C2, C3, C7, C11 are very sensitive for the performance of the PA. The used PCB is initially for a straight lead package (BLP0427M9S20)

All information provided in this document is subject to legal disclaimers.

AR191005

BLP0427M9S20G

7. Photo's Demo Board

AR191005

1450-1550MHz




Figure 4 Picture Top View Demo Board




Figure 5 Picture Side View Demo Board

All information provided in this document is subject to legal disclaimers.

AR191005

BLP0427M9S20G

8. Legal information

8.1 Definitions

Draft — The document is a draft version only. The content is still under internal review and subject to formal approval, which may result in modifications or additions. Ampleon does not give any representations or warranties as to the accuracy or completeness of information included herein and shall have no liability for the consequences of use of such information.

8.2 Disclaimers

Limited warranty and liability - Information in this document is believed to be accurate and reliable. However, Ampleon does not give any representations or warranties, expressed or implied, as to the accuracy or completeness of such information and shall have no liability for the consequences of use of such information. Ampleon takes no responsibility for the content in this document if provided by an information source outside of Ampleon.

In no event shall Ampleon be liable for any indirect, incidental, punitive, special or consequential damages (including - without limitation - lost profits, lost savings, business interruption, costs related to the removal or replacement of any products or rework charges) whether or not such damages are based on tort (including negligence), warranty, breach of contract or any other legal theory.

Notwithstanding any damages that customer might incur for any reason whatsoever, Ampleon's aggregate and cumulative liability towards customer for the products described herein shall be limited in accordance with the Terms and conditions of commercial sale of Ampleon.

Right to make changes - Ampleon reserves the right to make changes to information published in this document, including without limitation specifications and product descriptions, at any time and without notice. This document supersedes and replaces all information supplied prior to the publication hereof

Suitability for use - Ampleon products are not designed, authorized or warranted to be suitable for use in life support, life-critical or safety-critical systems or equipment, nor in applications where failure or malfunction of an Ampleon product can reasonably be expected to result in personal injury. death or severe property or environmental damage. Ampleon and its suppliers accepts no liability for inclusion and/or use of Ampleon products in such equipment or applications and therefore such inclusion and/or use is at the customer's own risk.

8.4 Contact information

For more information, please visit: http://www.ampleon.com

For sales office addresses, please visit: http://www.ampleon.com/sales

Applications — Applications that are described herein for any of these products are for illustrative purposes only. Ampleon makes no representation or warranty that such applications will be suitable for the specified use without further testing or modification.

Customers are responsible for the design and operation of their applications and products using Ampleon products, and Ampleon accepts no liability for any assistance with applications or customer product design. It is customer's sole responsibility to determine whether the Ampleon product is suitable and fit for the customer's applications and products planned, as well as for the planned application and use of customer's third party customer(s). Customers should provide appropriate design and operating safeguards to minimize the risks associated with their applications and products.

Ampleon does not accept any liability related to any default, damage, costs or problem which is based on any weakness or default in the customer's applications or products, or the application or use by customer's third party customer(s). Customer is responsible for doing all necessary testing for the customer's applications and products using Ampleon products in order to avoid a default of the applications and the products or of the application or use by customer's third party customer(s). Ampleon does not accept any liability in this respect.

Export control - This document as well as the item(s) described herein may be subject to export control regulations. Export might require a prior authorization from competent authorities.

8.3 Trademarks

Notice: All referenced brands, product names, service names and trademarks are the property of their respective owners.

Any reference or use of any 'NXP' trademark in this document or in or on the surface of Ampleon products does not result in any claim, liability or entitlement vis-à-vis the owner of this trademark. Ampleon is no longer part of the NXP group of companies and any reference to or use of the 'NXF trademarks will be replaced by reference to or use of Ampleon's own trademarks

1450-1550MHz